Max Planck Institute for Intelligent Systems

Max-Planck-Institut für Intelligente Systeme



Heisenbergstraße 3
70569 Stuttgart
Germany

Jellyfish-inspired robot wins Best Paper Award at prestigious robotics conference

The Scientists at the Max Planck Institute for Intelligent Systems in Stuttgart who invented Jellyfishbot win the Best Paper Award at a prestigious robotics conference and have their work published in Nature Communications. Their research holds great potential when investigating the impact of environmental changes in the ocean's ecosystem. Another aim is for Jellyfishbot to be applied in the treatment of cancer.

Stuttgart, July 2nd 2019 – Scientists at the Max Planck Institute for Intelligent Systems (MPI-IS) have developed a robot that looks and moves like a jellyfish, one of the world's most common marine animals. The team named their invention "Jellyfishbot". The untethered robot features an umbrella-shaped bell and trailing tentacles, just like its natural model. Today, the research was published in <u>Nature Communications</u> with the title "*Multi-functional soft-bodied jellyfish-like swimming*". Ziyu Ren, a Ph.D. student in the Physical Intelligence Department at the MPI-IS, and Dr. Wenqi Hu, a research scientist working in the same department, are both lead authors of the publication. Xiaoguang Dong, a Ph.D. student in the MPI-IS and head of the Physical Intelligence Department. He proposed and led this research as the last author.

Additionally, with the knowledge learned from this bio-inspired robot platform, the team created a new Jellyfishbot design for medical applications in a follow-up study. Last week, this research work was published at one of the world's most prestigious robotics conferences, in <u>Robotics: Science and Systems</u>, where it won the Best Paper Award. Ziyu Ren and Tianlu Wang, who is also a Ph.D. student in the Physical Intelligence Department at MPI-IS, share the first authorship here.

"The idea behind this project was twofold," Sitti explains and refers to the typical research methodologies applied in his Physical Intelligence Department. "We learn and take inspiration from a range of biological systems to create tiny bio-inspired robots. We use them to study and better understand biological systems. But more importantly, such newly created robots could perhaps one day solve the critical scientific and technological challenges we face in healthcare and environment, helping to improve the welfare of our society."

The researchers took inspiration form baby jellyfish (*scyphomedusa ephyra*), hence the tiny size of the soft robot: It has a diameter of only about five millimeters. Embedded into the elastomer lappets are magnetic particles, with which the scientists can control the robot when exposing it to an external oscillating magnetic field. For instance, they can move its soft body

in such a way that it floats upwards in a snake-like movement (figure 1) – just like the real animal.




Figure 1. The Jellyfishbot is steered to create an S-shaped chemical path.

Jellyfish are one of the most common species in the ocean ecosystem. They are a key component in the food chain. Their population greatly depends on their survival during their early life-cycle. Therefore, the scientists took to observing the ephyra jellyfish – the juvenile of this species – and studied its swimming, predation, and bio-mixing behavior.

They found that the jellyfish applies a paddling motion to propel itself forward. When swimming, it actively creates a fluidic flow around its soft body. It does so to catch prey by pulling and trapping small organisms under its umbrella while moving about.

"Obviously, it is much easier to record and measure the swimming of our robot instead of the real thing", Ziyu Ren answers when asked why he and his team took on the task of building a Jellyfishbot. "The swimming motion data is much cleaner and we can ask questions such as what happens to the fluid around it if the jellyfish swims differently."

Metin Sitti sees this research to have a great impact: "We can use this tiny robot to investigate important environmental questions. The jellyfish plays an important role in the ocean's ecosystem by stirring it up, by creating unique fluidic flows – as do winds and tides. However, changes in the environment may cause changes in the animal's swimming behavior, and therefore in their ability to mix the sea. Understanding the relation between the robot's motion and the incurred fluid flow can help us evaluate possible climate change influences on the water's mixing."

In addition to answering environmental questions, another intriguing feature of the Jellyfishbot is its ability to achieve multiple functions. "When we mimic the swimming of the larval jellyfish, we can trap and manipulate objects with this millimeter-sized robot using the same mechanism a jellyfish applies when on the prowl," Wenqi Hu says. The scientists actuate the magnetic composite elastomer lappets by an external oscillating magnetic field to achieve different movements, such as burrowing, mixing, selective trapping as well as transporting and spreading chemicals (figure 2).

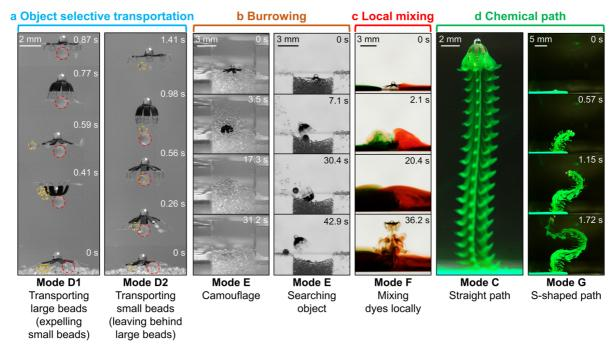


Figure 2. Four functions realized by the Jellyfishbot: a) transporting small and large beads; b) burrowing in a pool of fine beads simulating camouflage and search for prey; c) mixing two different colored food dyes; d) generating a chemical path.

The functionalities of the untethered miniature swimming robots could also have many potential uses in medical applications. "A possible application scenario is to control the robot to swim inside the bladder under the guidance of ultrasound imaging, and to patch to a target, such as cancerous tissue, to release the cancer drug for a long time in controlled doses", Xiaoguang envisions. This could have a huge impact for patients. It could reduce the discomforts brought by conventional treatment procedures and increase the treatment efficiency.




Figure 3. Cargo transport demonstration of the Jellyfishbot: The video snapshots of the robot and the bead are overlaid in the same video image. The red dashed circles indicate the positions of the bead being trapped and transported by the robot over a barrier.

The full scientific paper can be found here: https://www.nature.com/articles/s41467-019-10549-7

About us

At the **Max Planck Institute for Intelligent Systems** we aim to understand the principles of Perception, Action and Learning in Intelligent Systems.

The Max Planck Institute for Intelligent Systems is located in two cities: Stuttgart and Tübingen. Research at the Stuttgart site covers small-scale robotics, self-organization, haptic perception, bio-inspired systems, medical robotics, and physical intelligence. The Tübingen site focuses on machine learning, computer vision, robotics, control, and the theory of intelligence.

www.is.mpg.de

The MPI-IS is one of the 84 Max Planck Institutes that are part of the **Max Planck Society**. It is Germany's most successful research organization. Since its establishment in 1948, no fewer than 18 Nobel laureates have emerged from the ranks of its scientists, putting it on a par with the best and most prestigious research institutions worldwide. All Institutes conduct basic research in the service of the general public in the natural sciences, life sciences, social sciences, and the humanities. Max Planck Institutes focus on research fields that are particularly innovative, or that are especially demanding in terms of funding or time requirements. And their research spectrum is continually evolving: new institutes are established to find answers to seminal, forward-looking scientific questions, while others are closed when, for example, their research field has been widely established at universities. This continuous renewal preserves the scope the Max Planck Society needs to react quickly to pioneering scientific developments.

www.mpg.de

Dr. Wenqi Hu comes from South West China. He received his Ph.D. from the University of Hawaii in 2014. He has been working on this soft millirobot project for over three years with his teammates, ever since he joined the Physical Intelligence Department team in Stuttgart back in 2014.

Xiaoguang Dong is a Ph.D. student in the Department of Mechanical Engineering at Carnegie Mellon University (CMU), Pittsburgh, USA and a Research Fellow in the Physical Intelligence Department at the Max Planck Institute for Intelligent Systems in Stuttgart. He received a Master degree in mechanical engineering (sub-area: robotics) from the Department of Mechanical Engineering at CMU in 2016. Before that, he graduated from Harbin Institute of Technology, China in 2013 with a Bachelor degree in Automation (Control Systems and Engineering). His main research areas are miniature magnetic soft-bodied robots, control, and collective systems. **Ziyu Ren** is a Ph.D. student in the Physical Intelligence Department at the Max Planck Institute for Intelligent Systems in Stuttgart. Ziyu received his BSc and MSc degrees in mechanical engineering from Beihang University, China in 2014 and 2017. In his Ph.D. he focuses on developing magnetic soft millirobots.

Tianlu Wang is a Ph.D. student in the Physical Intelligence Department at the Max Planck Institute for Intelligent Systems in Stuttgart. He received his MSc degree from ETH Zurich in 2018. Before that, he graduated from Harbin Institute of Technology, China with a BSc degree in mechanical engineering. In his Ph.D. he focuses on the design, optimization, and control of soft millirobots.

Dr. Metin Sitti is the Director of the Physical Intelligence Department at the Max Planck Institute for Intelligent Systems, based in Stuttgart. Sitti received his BSc and MSc degrees in electrical and electronics engineering from Boğaziçi University in Istanbul in 1992 and 1994, respectively, and his PhD degree in electrical engineering from the University of Tokyo in 1999. He was a research scientist at University of California at Berkeley during 1999-2002. During 2002-2016, he was a Professor in the Department of Mechanical Engineering and Robotics Institute at Carnegie Mellon University in Pittsburgh, USA. Since 2014, he is a Director at the Max Planck Institute for Intelligent Systems.

Sitti and his team aim to understand the principles of design, locomotion, perception, learning, and control of small-scale mobile robots made of smart and soft materials. Intelligence of such robots mainly come from their physical design, material, adaptation, and self-organization more than to their computational intelligence. Such physical intelligence methods are essential for small-scale milli- and micro-robots especially due to their inherently limited on-board computation, actuation, powering, perception, and control capabilities. Sitti envisions his novel small-scale robotic systems to be applied in healthcare, bioengineering, manufacturing, or environmental monitoring to name a few.

Press Contacts:

Linda Behringer Max Planck Institute for Intelligent Systems, Stuttgart T: +49 711 689 3552 M: +49 151 2300 1111 linda.behringer@is.mpg.de

Valérie Callaghan Max Planck Institute for Intelligent Systems, Tübingen T:+4970716011832 M: +49 151 1560 4276 valerie.callaghan@tuebingen.mpg.de